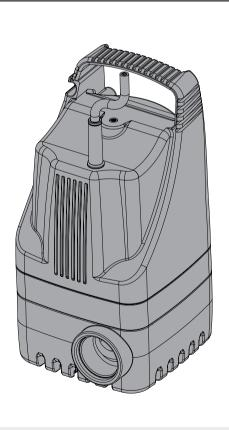
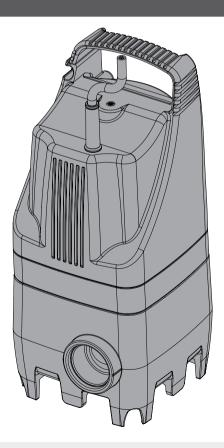


OWNER'S MANUAL CLEAR ANSWER SOLID ANSWER





(IT) DICHIARAZIONE DI CONFORMITÀ CE

Noi, DAB Pumps S.p.A. - Via M.Polo, 14 – Mestrino (PD) – Italy, dichiariamo sotto la nostra esclusiva responsabilità che i prodotti ai quali questa dichiarazione si riferisce sono conformi alle seguenti direttive:

- 2006/95/CE (Low Voltage Directive)
- 2004/108/CE (Electromagnetic Compatibility Directive)
- 2011/65/EU (Restriction of the use of certain hazardous substances in electrical and electronic equipment)

ed alle sequenti norme:

- EN 60335-1: 10 (Household and Similar Electrical Appliances Safety)
- EN 60335-2-41: 05 (Particular Requirements for Pumps)

(GB) DECLARATION OF CONFORMITY CE

We, **DAB Pumps S.p.A. - Via M.Polo**, **14 – Mestrino (PD) – Italy**, declare under our responsibility that the products to which this declaration refers are in conformity with the following directives:

- 2006/95/CE (Low Voltage Directive)
- 2004/108/CE (Electromagnetic Compatibility Directive)
- 2011/65/EU (Restriction of the use of certain hazardous substances in electrical and electronic equipment)

and with the following standards:

- EN 60335-1: 10 (Household and Similar Electrical Appliances Safety)
- EN 60335-2-41 : 05 (Particular Requirements for Pumps)

Mestrino (PD), 01/01/2013

IT - Ultime due cifre dell'anno di apposizione della marcatura: 13 GB - Last two figures of the year in which the mark was applied: 13

Francesco Sinico
Technical Director

1. SAFETY MEASURES



Before starting the pump, read this instruction booklet carefully.

This appliance is not intended for use by persons (including children) with reduced physical, sensory or mental capabilities, or lack of experience and knowledge, unless they have been given supervision or instruction concerning use of the appliance by a person responsible for their safety.

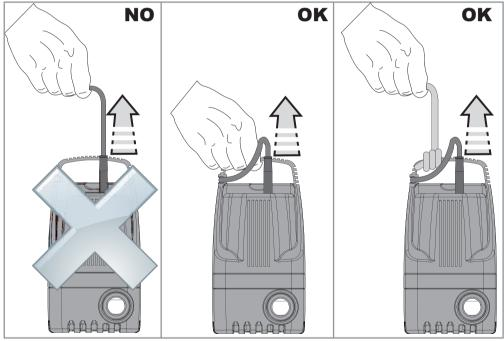
Children should be supervised to ensure that they do not play with the appliance.



A 10mA or 30mA Residual Current Device (GFI)) MUST be fitted to the mains supply of the pump only.



The power cord must never be used to carry or move the pump. Always use the pump's handle.





Before taking any action on the pump, always remove the plug from the power socket.



Never remove the plug by pulling on the power cord.



If the power supply cord has been damaged, it must be replaced by the manufacturer or his authorized customer support service in order to avoid all risks.

EN



Overload protection:

The pump has a thermal overload safety device. In the event of any overheating of the motor, this device automatically switches off the pump. The cooling time is roughly 15 to 20 minutes, then the pump automatically comes on again. If the overload cutout is tripped, it is essential to identify and deal with the cause of the overheating. See Troubleshooting.

2. USE

Multi-purpose submersible pumps with a high degree of reliability and safety designed to circulate water in garden ponds, create water falls and play water features.

Designed to work in both horizontal and vertical installations

CLEAR ANSWER models are suitable to pump clear water while **SOLID ANSWER** models can be employed for dirty water containing solid particles up to 30 mm in size.

- · Circulating water in Garden ponds.
- · Water falls.
- · Fountains.
- Water features.

The temperature of the fluid being pumped must never exceed 35° C (95° F).



The pump must not be used to pump salty water, sewage, inflammable, corrosive or explosive liquids (e.g. petrol, fuel, diluents), greases, oils or foodstuffs.



If the power supply cord has been damaged, it must be replaced by the manufacturer or his authorized customer support service in order to avoid all risks.



Before starting the pump, make sure that:

- the voltage and frequency specified on the pump's nameplate coincide with those of the available power supply; these pumps are designed for 115 Volt – 60 Hz operation.
- there are no signs of damage to the pump or its power cord;
- the electric connection is made in a dry place, protected against any risk of flooding:
- Conformity with local and State electric codes is mandatory. The National Electric Code requires that a ground fault circuit interrupter (GFCI) be used in the branch circuit supplying sump, utility, effluent and all fountain pumps, pool pumps and other pond equipment. Consult a licensed electrician or your power company if in doubt.

Note: given the different provisions applicable to the safety of electric systems in different countries, make sure that the pump system, as concerns its intended use, is in accordance with current local or state legislation.

3. STARTING THE PUMP

Insert the plug on the power cord in a suitable power socket.

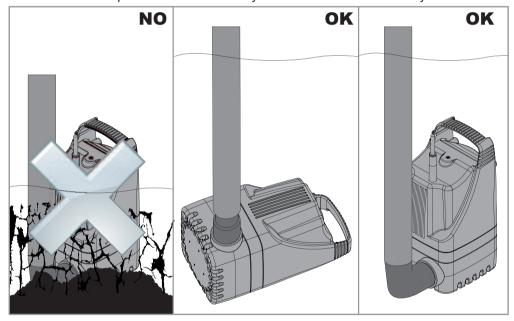


Start the pump Max 20 times an hour.

4. RECOMMENDATIONS

To ensure the proper operation of the pump, it is important to comply with the following recommendations:

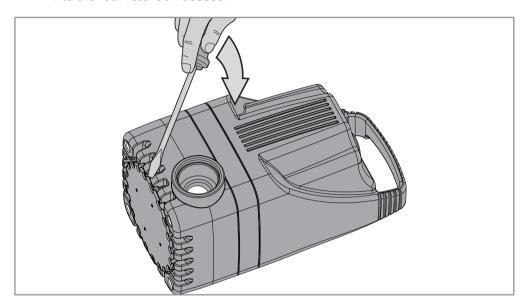
- · The pump must never be allowed to run dry.
- Never leave the pump in operation when the delivery pipe is clogged.
- Place the pump in a vertical or horizontal position on a flat surface at the bottom
 of the pond. Care should be taken not to seat the intake of the pump directly
 into mud or pond debris as this may cause the strainer to initially block.



- The pump must only be used when it is immersed in water. If the water runs out, the pump must be stopped immediately by removing the plug from the power supply.
- It is absolutely essential to prevent any risk of the pump freezing. In the event of freezing temperatures, remove the pump from the liquid, empty it and keep it in a place where it cannot freeze.
- Check the pump installation regularly to ensure the base inlet is clear of debris and that water is flowing unrestricted.

EN

 (CLEAR ANSWER) Occosionally it may be necessary to clean the water intake chamber. Prise off the bottom plate. Thoroughly flush the inner cavity and impeller with clean water and replace the base moulding by pressing the pegs into the four retention bosses.



Overload protection

The pump has a thermal overload safety device. In the event of any overheating of the motor, this device automatically switches off the pump. The cooling time is roughly 15 to 20 minutes, then the pump automatically comes on again. If the overload cutout is tripped, it is essential to identify and deal with the cause of the overheating. See Troubleshooting.

5. TECHNICAL DATA

Model	CLEAR ANSWER 1	CLEAR ANSWER 2	CLEAR ANSWER 3	SOLID ANSWER 4	SOLID ANSWER 5	SOLID ANSWER 6
Voltage/ frequency	115V 60Hz	115V 60Hz	115V 60Hz	115V 60Hz	115V 60Hz	115V 60Hz
Power	260 w	370 w	820 w	235 w	320 w	880 w
Max flow rate	1900 gph	2650 gph	4260 gph	1450 gph	1930 gph	3260 gph
Maximum head	22 ft	30 ft	34 ft	11 ft	16 ft	29 ft
Discharge	1" 1/4 NPT					

6. TROUBLESHOOTING



Before taking any troubleshooting action, disconnect the pump from the power supply (i.e. remove the plug from the socket).

If there is any damage to the power cord or pump, any necessary repairs or replacements must be handled by the manufacturer or his authorized customer support service, or by an equally-qualified party, in order to prevent all risks.

Fault	Possible causes	Solutions	
The pump does not run.	Power cord unplugged.	Plug cord securely into the socket and check if there is voltage on the line.	
	Impeller jammed.	Disconnect the power cord, disassemble hydraulic part and check if impeller is free to run.	
The pump runs but does not deliver water.	Water level under the suction minimum.	Stop the pump. Reposition pump to ensure pump is always fully submerged.	
	Air bubble in the pump, produced during the plunge.	Get the air out by plunging again the pump while in a tilted position and shake it with the discharge tube open.	
	Suction filter clogged.	Disconnect the power cord, clean the hydraulic part.	
	Discharge tube clogged or obstructed.	Disconnect the power cord: take off the tube and clean it.	
Pump stops running.	The thermal overload protection in pump has activated.	Clean water intake area. Allow pump to cool for approximately 30 minutes.	
	Water Temperature exceeds 35°C.	Maximum water temperature must not exceed 35°C.	
	The pump ran dry	Reposition pump to ensure pump is always fully submerged.	

EN

7. GUARANTEE

Any material or manufacturing defects will be corrected during the guarantee period established by current law in the country where the product is purchased. It is up to the manufacturer to decide whether to repair or replace any faulty parts.

The manufacturer's guarantee covers all substantial defects attributable to manufacturing or material defects, providing the product has been used correctly and in compliance with the instructions.

The guarantee becomes null and void in the event of the following:

- unauthorized attempts to repair the appliance;
- · unauthorized technical changes to the appliance;
- · use of non-original spare parts;
- manhandling;
- · inappropriate use, e.g. for industrial purposes.

The guarantee does not cover:

parts liable to rapid wear and tear.

For any action under guarantee, contact an authorized customer support service, presenting your receipt for the purchase of the product.

DAB PUMPS INC

3226 Benchmark Drive, Ladson South Carolina 29456 – U.S.A. Ph. 1-843-797-5002 Fax 1-843-797-3366 www.dabpumps.us



Via Marco Polo, 14 - Mestrino (PD) Italy - Phone +39.049.9048811 - Fax +39.049.9048847 Customer Technical Assistance: Phone +39.049.9048911/12/14/51 - Fax +39.049.9048920 www.dabpumps.com

DAB PUMPS LTD.

Units 4 & 5, Stortford Hall Industrial Park, Dunmow Road, Bishop's Stortford, Herts CM23 5GZ - UK

salesuk@dwtgroup.com Tel.: +44 1279 652 776 Fax: +44 1279 657 727

DAB PUMPS B.V.

Brusselstraat 150 B-1702 Groot-Bijgaarden - Belgium info.belgium@dwtgroup.com Tel.: +32 2 4668353 Fax: +32 2 4669218

DAB PUMPS INC.

3226 Benchmark Drive Ladson, SC 29456 USA info.usa@dwtgroup.com Ph. : 1-843-797-5002

Fax : 1-843-797-3366

000 DWT GROUP

100 bldg. 3 Dmitrovskoe highway, 127247 Moscow - Russia info.russia@dwtgroup.com Tel.: +7 495 739 52 50 Fax: +7 495 485-3618

DWT South AfricaPodium at Menlyn, 3rd Floor, Unit 3001b,

43 Ingersol Road, C/O Lois and Atterbury, Menlyn, Pretoria, 0181 P.O.Box 74531, Lynnwood Ridge, Pretoria, 0040, South-Africa info.sa@dwtgroup.com Tel +27 12 361 3997 Fax +27 12 361 3137

DAB PUMPS B.V.

Albert Einsteinweg, 4 5151 DL Drunen - Nederland info.netherlands@dwtgroup.com Tel.: +31 416 387280 Fax: +31 416 387299

DAB PUMPEN DEUTSCHLAND GmbH

Tackweg 11 D - 47918 Tönisvorst - Germany info.germany@dwtgroup.com Tel.: +49 2151 82136-0 Fax: +49 2151 82136-36

DAB PUMPS IBERICA S.L.

Parque Empresarial San Fernando
Edificio Italia Planta 1ª
28830 - San Fernando De Henares - Madrid
Spain
info.spain@dwtgroup.com
Ph.: +34 91 6569545
Fax: +34 91 6569676

DAB PUMPS CHINA

No.40 Kaituo Road, Qingdao Economic & Technological Development Zone Qingdao City, Shandong Province, China PC: 266500 info.china@dwtarouo.com

Tel.: +8653286812030-6270 Fax: +8653286812210

07/13 cod. 60161964